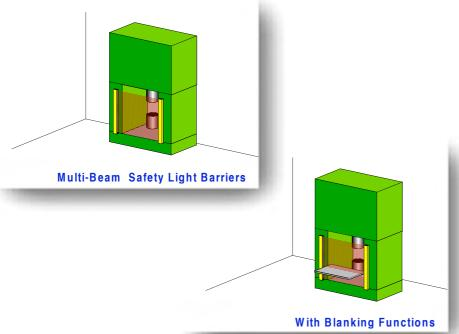


## ELEKTRONIK

# Safety-light curtains Safety-light grids **ULVT/BLVT**

# user-friendly <u>economically</u>

- model 40x60mm
- integrated controller
- large range up to 60 m
- cascadable
- Blanking function
- with terminals for the use of standard cable



Safety For All Applications\*

\* Expert advice and information for the reliable integration of our safety equipment in your machine!



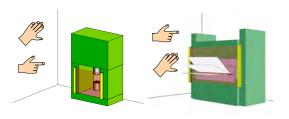
Safety Light Curtain



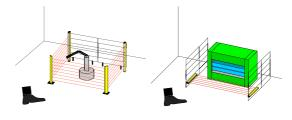
Safety Light Grids

Cascadable

### **Application Examples**



range 8m



<u>Light Curtains</u> for the protection of dangerous sites.

Protection of fingers or hands

Guarding of special sections of press brakes with light curtains featuring Blanking Functions

Pedestrian access units. with one active transmitter/ receiver unit and one passive deflecting mirror unit

Pedestrian access units. Guarding by Safety Light Grids. body protection.

Fencing off of accessible areas by horizontally positioned light curtain

### Type Description

The optimized safety light curtains of the ...LVT series are available for all applications:

ULVTProtection of fingers, hands, or pedestrian access guardResolution 14 - 500 mmSafety type 4BLVTProtection of Fingers, hands, or pedestrian access guard w. blanking function, pedestrian access guard with one activ transmitter/ receiver unitResolution 14 - 500 mmSafety type 4ULVT500/2Rpedestrian access guard with one activ transmitter/ receiver unit500 mmSafety type 4

and one passive deflecting mirror unit

cascading All safety light curtains available for connection in segments

Resolution 14 - 500 mm Safety type 2 and 4

### Terminology

<u>Light curtains</u>: safety light curtains for protection of fingers or hands. Beam spacing 14mm or 30 mm. <u>Blanking function</u>: controlled blanking of light beams to disable selected, fixed areas in the protective field.

Safety light grids: same as safety light curtains, but especially for personal protection as pedestrian access unit. Beam spacing ≥100 mm

Beam spacing: distance between adjacent light beams. In order to enable a reliable stop of the machine, at least 2 beams must be interrupted completely.

Resolution: see also "minimum obstacle diameter". Reference testing measure for safe responding of the light curtain.

Passive transmitter: light grid with opposed mirrors. Only available with a beam spacing of 500 mm (type ULVT500/2R)

ESPE type 4: highest safety class for light curtains. If a fault is detected, the the hazardous movement will be reliably stopped at once. Cascading: For protecting a hazardous area on more than one side, up to 3 light curtains may be connected in series.

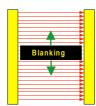
### **Examples For Blanking Functions**

There are 11 different blanking patterns to choose from. Programming these patterns is very easy.




### Fixed Blanking

The presence of rigid (fixed) machine parts that permanently reach into the protective field of the light curtain must be blanked. Full protection for the remainder of the protective field.



#### Floating Blanking

The presence of moving machine parts that permanently reach into the protective field of the light curtain must be blanked.
Full protection for the remainder of the protective field.



### Skip 1 Beam Once

The covering of only one beam that is located at any random position within the protective field, is ignored. application example: blanking of a metal sheet at press brakes.

#### Design

The safety light curtains of the ...LVT series consist of two components: transmitter and receiver. Their detection range is defined by the distance between the transmitter and the receiver; their protective height depends on their individual constructional height (overall height). Therefore, the protective field is defined by both protective height and detection range.

Protective heights from 100mm up to 1900 mm are available because of their modular design. On demand, construction of special units for intermediate-sized application is possible.

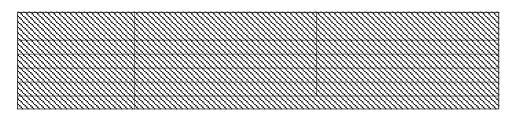
#### **Function**

The transmitter generates infra-red chopped light beams. The parallel light beams are monitored by micro-controllers. The receiver evaluates the arriving beams in synchronous action to the transmitter

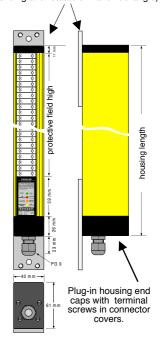
Due to the beam spacing, a resolution of 14 mm / 30 mm is achieved. If an object is introduced into the protective field, , i.e. if at least one of the light beams is interrupted, both receiver outputs interrupt the hazardous movement of the machine at once, and a restart of the machine is reliably prevented.

### **Response Time**

The safety light curtains of the ...LVT series are characterized by the special short response times. This reduces the safety distance between the light curtain and the dangerous area.



Fastening brackets for easy mounting and adjustment of the light curtain. (Sliding and rotatable in a full 90°angle)



Fiessler Elektronik Kastellstr. 9 Telefon: +49 (0) 711 / 91 96 97-0 Internet: http://www.fiessler.de D - 73734 Esslingen Telefax: +49 (0) 711 / 91 96 97-50 eMail: info@fiessler.de

### Available standard sizes

		Finger	Hand	Access	Access	Access	Access	Access	Access
		protection	protection	protection	protection	protection	protection	protection	protection
Protective height (mm)	Con- struc- tional Height	Resolution 14 mm Number of beams	Resolution 30 mm Number of beams	Resolution 100 mm Number of beams	Resolution 200 mm Number of beams	Resolution 300 mm Number of beams	Resolution 400 mm Number of beams	Resolution 500 mm Number of beams	Resolution 500 mm Number of beams
Î	L(mm)	Range 7 m / 10 m	Range 24 m / 30 m	Range 24 m / 30 m	Range 24 m / 30 m	Range 24 m / 30 m	Range 24 m / 60 m	Range 24 m / 60 m	Range 8m
100	196	13	7	-	-	-	-	-	
200	296	26	14	3	2	-	-	-	
300	396	39	21	4	-	2	-	-	
400	496	52	28	5	3	-	2	-	
500	596	65	35	6	-	-	-	2	
500/2R	650		Beam diversion via mirror. Wiring required to only one head.						2
600	696	78	42	7	4	3	-	-	
700	796	91	49	8	-	-	-	-	
800	896	104	56	9	5	-	3	-	
900	996	117	63	10	-	4	-	-	
1000	1096	130	70	11	6	-	-	3	
1100	1196	143	77	12	-	-	-	-	
1200	1296	156	84	13	7	5	4	-	
1300	1396	169	91	14	-	-	-	-	
1400	1496	182	98	15	8	-	-	-	
1500	1596	195	105	16	-	6	-	4	
1600	1696	208	112	17	9	-	5	-	
1700	1796	221	119	18	-	-	-	-	
1800	1896	234	126	19	10	-	-	-	

Protective height: by demand special protective height are available

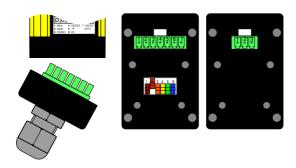
Order code: example type (ULVT)-protective height(500)-/number of beams(35) — ULVT500/35 Order code: example type (BLVT)-protective height((500)-/number of beams((35) — BLVT500/35 (with blanking function)

### Integrated switching unit

The ESPE safety type 4 requires the restart interlock and valve/contactor control. These characteristics are integrated standard features of the receiver head of the light curtain. Therefore, for the safe operation no additional switching unit is necessary.

### Operational modes

The required operational mode is user-friendly selected via dipswitches. There is no need of a computer for programming.



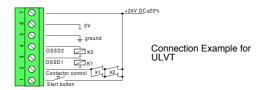
# Integrated plug-in connection in the connection

The standard equipment of the product series ...LVT includes an extra flat plug-in connection with screw nut located in the connection lid. This lid may be removed without disconnecting the cable. The housing itself remains sealed.

Several standard connection-plugs are available as options. The transmitter is connected via a 3-core cable, the receiver is connected via a 5- to 7-core cable (required according to the mode of operation).


### Contactors/valves directly connectable

The switching capacity of 0,5 A  $\!\!/$  24 VDC of both fail-safe outputs (OSSD1 und OSSD2) permits the direct connection of contactors or valves.



### LED displays

Several LEDs located at the receiver and transmitter heads provide precise and clear indication of the current operating status, such as interruPtion of the protective field, soiling, start requiring signal, or faults.





### **Self-Diagnostics Device**

Telefon: +49 (0) 711 / 91 96 97-0 Internet: http://www.fiessler.de

If the self-testing of the system detects an internal or external error, the machine will be switched off immediately. The internal or external error will be displayed by the flashing of the LEDs located on the transmitter, respectively on the receiver panel.

An error-diagnostic appliance is available, which enables the exact localization of the errors on the spot. When a fault is detected, the flashing LEDs provide the visual output of the detected fault and display in the diagnostics device.

C 1


#### **Accessories**

All light curtains are delivered with the necessary plugs and come with adjustable fastening brackets.

For their installation in an open area (e.g. for a multisided screening, or protection through tilted mirrors), the units can be supplied as pre manufactured assembly columns.



For the precise alignment of the ULVT light barriers, particularly where large distances or screening through tilted mirrors are involved, a battery powered adjustment laser is available. The device is attached to the front panel of the transmitter. A laser beam which is visible even in broad daylight, shows the direction of the beams coming from the transmitter, thereby providing the most accurate adjustment of the light curtain.



### Additional functions

Optional there safety controller available for additional functions such as relay output PSDI mode (1-4 stroke) or Muting: e.g. snap-on realy output module LSRA, power supply with potential free relay outputs ULSG, snap-on safety muting controller PLSG 1 till PLSG 3, compact safety controller PLSG1k -PLSG3k for DIN rail mounting, The prrogramming of all these devices is possible without PC.











Snap-On safety Muting controller PLSG1/PLG2 Snap-On compact safety controller PLSG 3

Safety Muting controlle PLSG1K/ PLG2K Compact sfety controller PLSG3K for DIN rail mounting

Safety PLC Programmable Safety Centre **FPSC** 

Power supply with potential free relay outputs ULSG


Snap-On relay output module LSRA

### Other safety equipment

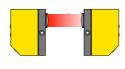
Apart from the above mentioned light curtains and light grids, Fiessler Elektronik provides other components for the protection of your work places.

### Service

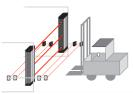
As a special feature for training our customers, Fiessler Elektronik offers one-day safety workshops. Our service team provides you with expert advice and information for the reliable integration of our safety equipment into your machine.











Safety mats

Proximity laser scanner

Single-beam safety light barriers with extra large detection range

Press brake protection system

Distinguishing man from machine due to special muting applications

### **HOMOLOGATIONS**

In order to ensure and maintain the high quality level of the Fiessler safety products, a quality control security system has been established early. Fiessler Elektronik holds the DIN ISO EN 9001 Certificate and, thanks to the company-owned EMC laboratory, all products must pass an inspection without exception before they leave the company. All safety equipment comply with the applicable national and international standards. Development and Design is made in close co-operation with the German employer's liability insurance associations. All homologations are obtained only after having passed strict tests by the German surveyor organisation TÜV.

### Award of appreciation

for exemplary performance in the development of the press brake protection system AKAS. The award was bestowed upon Fiessler Elektronik by the ministry of trade and commerce of the federal state of Baden-Württemberg.





GmbH & Co.KG Kastellstr. 9 D-73734 Esslingen

Telefon: ++49(0)711-91 96 97-0 Fax: ++49(0)711-91 96 97-50 info@fiessler.de Email: Internet: www fiessler de

Fiessler Elektronik has respresentations in all major industrial nations.



Kastellstr. 9

Telefon: +49 (0) 711 / 91 96 97-0 Internet: http://www.fiessler.de Telefax: +49 (0) 711 / 91 96 97-50 eMail: info@fiessler.de